Greenville County Coroner's Office



2018 Annual Report

CORONER'S OFFICE STAFF



Coroner B. Parks Evans, Jr. D-ABMDI

- Chief Deputy Coroner Mike Ellis, D-ABMDI
- Senior Deputy Coroner Kent Dill, D-ABMDI
 - Deputy Coroner
 Sonny Soler, D-ABMDI
 - Deputy Coroner
 Michael Edmonds
 - Deputy Coroner Jennifer Cason
- Reserve Deputy Coroner
 Tony Segars
- Administrative Assistant
 Dee Ivie

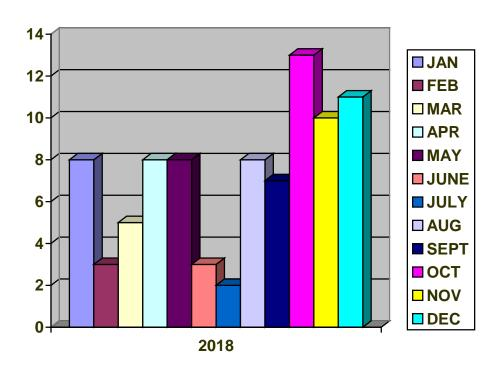
- Senior Deputy Coroner Jeff Fowler, D-ABMDI
 - Deputy Coroner
 Gary Sessions
 - Deputy Coroner
 Jim Donnelly
- Reserve Deputy Coroner
 Dave Milan
 - Case Manager
 Sharon Craver, D-ABMDI
- Administrative Assistant
 Jan Kiser

MAJOR VIOLENT DEATHS 2018

	Traffic	Homicide	Suicide	Total
January	8	3	9	20
February	3	1	5	9
March	5	2	3	10
April	8	1	7	16
May	8	1	7	16
June	3	1	7	11
July	2	1	5	8
August	8	3	8	19
September	7	6	11	24
October	13	0	8	21
November	10	3	9	22
December	11	2	6	19
Totals	86	24	85	195

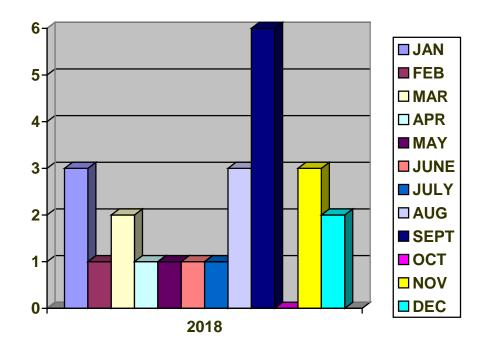


TRAFFIC FATALITIES 2018



TOTAL - 86	Total	AVERAGE AGE
MALES	63	42
FEMALES	23	45
PEDESTRIANS	12	44
MOTORCYCLES	7	32
MOPEDS	6	52
BICYCLISTS	0	N/A
AGE 15-24	20	20
IMPARED	39	38
NO SEATBELT	19	46
NO HELMETS	9	44

HOMICIDES 2018



TOTAL CASES - 24	TOTAL	AVERAGE AGE
MALES	19	32
FEMALES	5	30
<18 YEARS OLD	2	17

AGENCY	TOTAL
GREENVILLE COUNTY SHERIFF'S OFFICE	17
GREENVILLE POLICE DEPARTMENT	2
MAULDIN POLICE DEPARTMENT	0
GREER POLICE DEPARTMENT	3
FOUNTAIN INN POLICE DEPARTMENT	0
SIMPSONVILLE POLICE DEPARTMENT	1
TRAVELERS REST POLICE DEPARTMENT	0
SLED	1

SUICIDES 2018

METHODS:GUNSHOT WOUNDS – 50

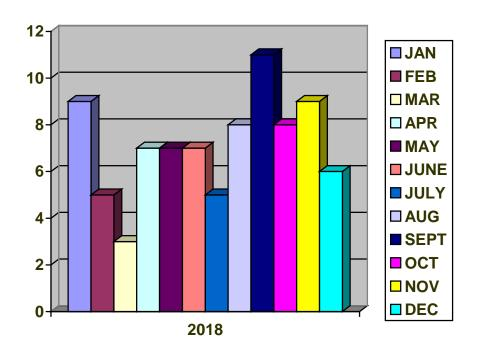
DRUG OVERDOSE – 11

HANGINGS – 15

INHALATION POISONOUS GASES – 2

STABBING OR SHARP FORCE WOUND - 3

BLUNT FORCE TRAUMA - 2



TOTAL CASES - 85	TOTAL	AVERAGE AGE
MALES	65	47
FEMALES	20	50
<18 YEARS OLD	2	15

NON-TRAFFIC RELATED ACCIDENTAL DEATHS 2018

TOTAL CASES - 293	TOTAL	AVERAGE AGE
MALES	191	53
FEMALES	102	59
<18 YEARS OLD	4	4

CAUSES:

Falls – 88
Drowning – 6
Fire Related – 5
Unsafe Sleeping Conditions – 3

Aviation Incident - 2 Asphyxia - 6 Drug Overdose - 157 Gunshot Wound - 1



ALCOHOL/DRUGS CONTRIBUTED 2018

TOTAL - 316	TOTAL	AVERAGE AGE
MALES	223	42
FEMALES	93	45
<21 YEARS OLD	12	17

Types of Deaths Positive for Alcohol or Drugs:

Traffic Fatalities – 39 Homicides – 19 Suicides – 44 Other Accidents – 159

OFFICE TASKS 2018

Autopsies Performed – 385

Dictated External Exams – 104

Cremation Permits Issued – 2687

Burial Removal Transit Permits Issued – 2667

Indigent Cremations -- 48

Hospice Death Reports -- 1993

Facility Death Reports – 2531

Total Deaths Investigated -- 4552

DEATHS 2005, 2010, 2015, 2018

	2005	2010	2015	2018
Traffic	94	53	83	86
Homicide	34	26	36	24
Suicide	73	75	60	85
Burns / Electrocutions	5	4	5	5
Accidents: Home, Work, School	69	48	97	293
Alcohol / Drug Present	59	58	204	316
Naturals	1462	1940	3307	4004
Undetermined	4	3	1	6
Falls	38	32	66	88
Drowning	4	2	4	6
SIDS/SUIDS/Unsafe Sleeping	3	4	7	3
Total Cases Worked	1807	2541	3689	4552

SPEAKING ENGAGEMENTS 2018

The Coroner and his staff were involved in approximately 300 speaking engagements during 2018. The engagements where in multiple locations including public and private schools, schools of higher education, agency training programs, community preparedness meetings, state Coroner's Academy and conferences around the state and nation.

Office Hours: Monday – Friday 8:30 a.m. - 5:00 p.m. Closed on observed holidays

Phone: 864-522-1870 Fax: 864-522-1879

24 Hour Media Line: 864-522-1883

24 Hour Death Reporting Line: 864-230-1319

Office Location: 1190 West Faris Road Greenville, SC 29605