



Letter to the citizens of the County of Greenville	. 4
Greenville County Government	. Е
About Greenville County	. 8
Summary of Financial Information	10
Functions of Government	12

### **Letter** to the **Citizens**

Dear Citizens.

At Greenville County we are honored to be "... at your service." Our mission is to provide quality public service to all citizens of the County. Proper budgeting and financial management allows Greenville County to achieve and exceed this goal while being good stewards of taxpayer dollars.

Greenville County government takes great pride in our transparency and accountability. That is why I am pleased to present the Popular Annual Financial Report (PAFR). The purpose of the PAFR is to share our financial story with citizens in an easy-to-read format.

The County also prepares a Comprehensive Annual Financial Report (CAFR) which provides greater detail of the County's finances. We invite you to visit our website www.greenvillecounty.org to view the CAFR, Operating and Capital Budget and other financial information provided to citizens of Greenville County.

Greenville County continues to meet the highest standards of financial reporting and I am honored to share this information with you – the citizens we proudly serve.



Sincerely,

Joseph Kernell Greenville County Administrator

### **Interesting Fact:**

Greenville County has been recognized as "one of the best of the web" by the Center for Digital Government. The organization honored the County for achievements and best practices of radically improving website, app and overall communication experiences for users.



## **Greenville County Government**

Greenville County provides a full range of government services, including law enforcement, judicial system, health services, social services, emergency medical transport, infrastructure construction and maintenance, animal control, comprehensive planning, and more.

The County is committed to open, accountable government, and provides information at the highest possible level of transparency. The County's award-winning website now features easily accessible, front page "Financial Online Accountability" and "Find Your Representative" tools that enable citizens to find the most up to date information on who their elected leaders are and what they are doing.

To further provide citizens with accessible and convenient means of communication, Greenville County provides up-to-date information and opportunity for an open community forum through various social media platforms. Messages shared through County social media platforms are able to reach more than 86,000 community members each day.



County, SC





@GreenvilleCounty



@GreenvilleCountySC

### www.GreenvilleCounty.org

**Animal Control** (864) 467-7595

**Business Registration** (864) 467-7300

**Clerk of Court** (864) 467-8551

**Detention Center** (864) 467-2330

**Economic Development** (864) 235-2008

**EMS** (864) 467-7005

Engineering (864) 467-7016 **Homestead Exemption** (864) 467-7300

**Hospitality Tax Payments** (864) 467-7567

**Human Relations** 

(864) 467-7095

Legal Residence Est. (864) 467-7300

**Mobile Home Permits** (864) 467-7300

Parks, Recreation & Tourism (864) 288-6470

Permits (864) 467-7060 Planning & Code Enforcement (864) 467-7090

**Probate Court** 

(864) 467-7170

**Procurement** (864) 467-7200

**Property Tax Payments** (864) 467-7050

**Real Property Values** (864) 467-7300

**Redevelopment Authority** (864) 242-9801

**Register of Deeds** (864) 467-7240 Sheriff

(864) 467-5100

Recycling

(864) 243-9672

**Veteran's Affairs** (864) 467-7230

**Voter Registration** (864) 467-7250

## **Greenville County Council**

The 12-member, single district, Greenville County Council is the legislative and policy making body for the government. They appoint the county administrator, who is responsible for executing day-to-day operations.

(864) 467-7115



Greenville County hosts and sponsors the annual Clemson University Men of Color Summit, a national event designed to close the achievement gap for African-American and Hispanic males. The three day summit features 2,000 high school and college students who receive professional advice and mentoring from an impressive list of nationally renowned speakers and educators who focus on topics such as career development, entrepreneurship, education, and social engagement.



## **About Greenville County**

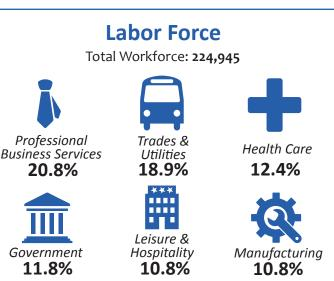
Greenville County South Carolina has a world-class business community, an abundance of natural amenities, and an infectious southern charm that creates an unparalleled quality of life. The economic engine of the state, Greenville County is home to 43 Fortune 500 companies, 650 national and international manufacturers, and 153 large and small business headquarters. With more than 512,000 residents, it is the most populous county in the state and its diverse economy has created an unemployment rate of just 3.3% while still maintaining an affordable cost of living.

Anchored by the award winning, nationally recognized urban hub Downtown Greenville, the County also features numerous communities rich with character and tradition, all surrounded by the incredible scenic beauty of the rolling foothills of the Blue Ridge Mountains.

A welcoming place with award winning schools, outstanding health care options, and diverse cultural and entertainment options, Greenville County is consistently ranked as one the nation's best places to live and do business.

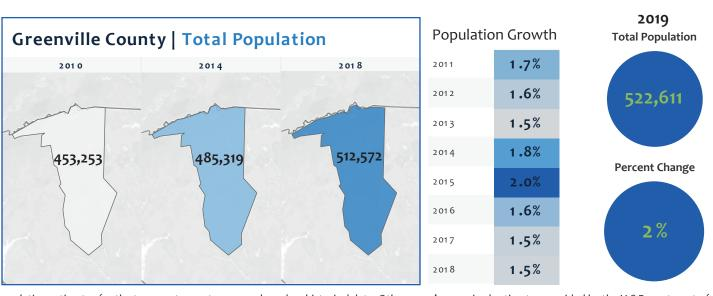




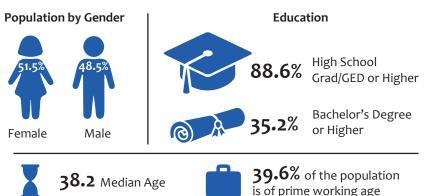


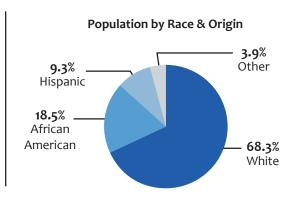



### Facts and Figures



Population estimates for the two most recent years are based on historical data. Other years' are revised estimates provided by the U.S Department of Commerce, Bureau of Economic Analysis.















2019 | Greenville County Median Home Value



\$196,931

\$261,146

## **Summary** of **Financial Information**

The County's Comprehensive Annual Financial Report (CAFR) is presented in accordance with generally accepted accounting principles (GAAP). The presentation of this report differs from GAAP because the data presented is only for the primary government which includes all Greenville County governmental functions. The Greenville County Redevelopment Authority and the Greenville County Library System are excluded.

Governmental activities of Greenville County include the general government, public safety, highways and streets, economic development, judicial services, health and welfare, and culture and recreation. Governmental activities generally are financed through taxes and intergovernmental revenues.

Business-type activities include solid waste disposal, storm water quality and control, and the parking facility. These activities are intended to recover all or a significant portion of their costs through user fees and charges.

#### **Balance Sheet**

More formally referred to as the Statement of Net Position, the balance sheet reflects Greenville County's strong financial position. The consumption or acquisition of net assets that applies to a future reporting period are called deferred outflows of resources and deferred inflows of resources, respectively.

	Governmen	tal Activities	Business-type	Activities
ASSETS	2019	2018	2019	2018
Current and other assets	\$118,233,204	\$126,980,919	\$10,447,095	\$11,188,456
Capital assets	535,813,044	520,395,277	26,880,271	27,298,321
Deferred outflow - unamortized amount on refundings	5,342,505	5,918,525		
Deferred outflow - pensions	34,833,403	39,898,850		
Deferred outflows - OPEB	17,753,307	4,508,776	877,267	1,067,621
Total assets & deferred outflows of resources	711,975,463	697,702,347	38,204,642	39,554,398
LIABILITIES				
Long-term liabilities	378,082,549	373,454,933	12,333,804	12,319,952
Other liabilities	21,350,893	26,664,428	1,069,056	1,928,148
Deferred inflows - pensions	2,241,532	1,647,918	64,929	27,156
Deferred inflows - OPEB	1,003,369	1,142,726		
Total liabilities & deferred inflows of resources	402,678,343	402,910,005	13,467,789	14,275,256
Total net position	\$ 309,297,120	\$294,792,342	\$24,736,853	\$25,279,142

## **Explanations of Major Fluctuations:**

The increase in net position for the governmental activities is primarily due to a restatement of net position of approximately \$1,600,000 due to the addition of the detention center inmate canteen fund being included as part of the primary government. Additionally, an increase in net capital assets and an overall decrease in liabilities make up the remainder of the increase. The decrease in business-type activities net position decreased slightly due a transferout of approximately \$679,000 to the debt service capital leases and the health and dental internal service fund.



The water rescue division of the Greenville County Emergency Response Team is comprised of professionals from Greenville County EMS, local fire departments, and local law enforcement offices. The highly trained unit is activated during local flooding situations and recreational emergencies, and is often called to the Carolina coast to assist during hurricanes.

# **Functions** of **Government**

#### **Income Statement**

The County's income statement, referred to as the Statement of Activities, reports all financial activity during the fiscal year. **Last Five Fiscal Years** 

EXPENSES  Governmental Activities  Administrative Services \$3,144,199 \$2,769,996 \$8,115,891 \$2,624,799 \$2,546,4.  General Services 26,192,074 25,395,734 30,111,087 19,027,592 16,539,0  Emergency Medical Services 21,202,957 21,556,499 20,399,462 19,221,506 17,907,6.  Community Development & Planning 46,222,508 47,365,611 41,722,579 55,083,718 41,236,3  Parks, Recreation & Tourism 18,704,773 17,032,959 22,166,044 15,761,874 15,982,6.  Public Safety 44,499,954 42,112,319 40,696,900 32,078,269 31,730,9.  Judicial Services 27,529,074 27,619,180 26,826,780 24,874,958 23,822,09.  Fiscal Services 3,185,587 3,170,014 3,072,469 2,851,492 2,801,3  Law Enforcement Services 55,897,120 54,201,332 55,049,513 48,991,466 47,333,33  Boards, Commissions & Others 13,477,838 11,032,722 13,044,724 9,629,052 9,722,8
Administrative Services \$3,144,199 \$2,769,996 \$8,115,891 \$2,624,799 \$2,546,4 General Services 26,192,074 25,395,734 30,111,087 19,027,592 16,539,0 Emergency Medical Services 21,202,957 21,556,499 20,399,462 19,221,506 17,907,6 Community Development & Planning 46,222,508 47,365,611 41,722,579 55,083,718 41,236,3 Parks, Recreation & Tourism 18,704,773 17,032,959 22,166,044 15,761,874 15,982,6 Public Safety 44,499,954 42,112,319 40,696,900 32,078,269 31,730,9 Judicial Services 27,529,074 27,619,180 26,826,780 24,874,958 23,822,06 Fiscal Services 3,185,587 3,170,014 3,072,469 2,851,492 2,801,3 Law Enforcement Services 55,897,120 54,201,332 55,049,513 48,991,466 47,333,33
General Services       26,192,074       25,395,734       30,111,087       19,027,592       16,539,0         Emergency Medical Services       21,202,957       21,556,499       20,399,462       19,221,506       17,907,6         Community Development & Planning       46,222,508       47,365,611       41,722,579       55,083,718       41,236,3         Parks, Recreation & Tourism       18,704,773       17,032,959       22,166,044       15,761,874       15,982,6         Public Safety       44,499,954       42,112,319       40,696,900       32,078,269       31,730,9         Judicial Services       27,529,074       27,619,180       26,826,780       24,874,958       23,822,09         Fiscal Services       3,185,587       3,170,014       3,072,469       2,851,492       2,801,3         Law Enforcement Services       55,897,120       54,201,332       55,049,513       48,991,466       47,333,33
Emergency Medical Services       21,202,957       21,556,499       20,399,462       19,221,506       17,907,67         Community Development & Planning       46,222,508       47,365,611       41,722,579       55,083,718       41,236,33         Parks, Recreation & Tourism       18,704,773       17,032,959       22,166,044       15,761,874       15,982,67         Public Safety       44,499,954       42,112,319       40,696,900       32,078,269       31,730,99         Judicial Services       27,529,074       27,619,180       26,826,780       24,874,958       23,822,09         Fiscal Services       3,185,587       3,170,014       3,072,469       2,851,492       2,801,3         Law Enforcement Services       55,897,120       54,201,332       55,049,513       48,991,466       47,333,33
Community Development & Planning       46,222,508       47,365,611       41,722,579       55,083,718       41,236,3         Parks, Recreation & Tourism       18,704,773       17,032,959       22,166,044       15,761,874       15,982,6         Public Safety       44,499,954       42,112,319       40,696,900       32,078,269       31,730,9         Judicial Services       27,529,074       27,619,180       26,826,780       24,874,958       23,822,09         Fiscal Services       3,185,587       3,170,014       3,072,469       2,851,492       2,801,3         Law Enforcement Services       55,897,120       54,201,332       55,049,513       48,991,466       47,333,33
Parks, Recreation & Tourism       18,704,773       17,032,959       22,166,044       15,761,874       15,982,6         Public Safety       44,499,954       42,112,319       40,696,900       32,078,269       31,730,9         Judicial Services       27,529,074       27,619,180       26,826,780       24,874,958       23,822,00         Fiscal Services       3,185,587       3,170,014       3,072,469       2,851,492       2,801,3         Law Enforcement Services       55,897,120       54,201,332       55,049,513       48,991,466       47,333,33
Public Safety       44,499,954       42,112,319       40,696,900       32,078,269       31,730,90         Judicial Services       27,529,074       27,619,180       26,826,780       24,874,958       23,822,00         Fiscal Services       3,185,587       3,170,014       3,072,469       2,851,492       2,801,3         Law Enforcement Services       55,897,120       54,201,332       55,049,513       48,991,466       47,333,33
Judicial Services       27,529,074       27,619,180       26,826,780       24,874,958       23,822,09         Fiscal Services       3,185,587       3,170,014       3,072,469       2,851,492       2,801,3         Law Enforcement Services       55,897,120       54,201,332       55,049,513       48,991,466       47,333,33
Fiscal Services 3,185,587 3,170,014 3,072,469 2,851,492 2,801,3 Law Enforcement Services 55,897,120 54,201,332 55,049,513 48,991,466 47,333,33
Law Enforcement Services 55,897,120 54,201,332 55,049,513 48,991,466 47,333,33
Boards, Commissions & Others 13,477,838 11.032,722 13.044,724 9.629,052 9.722,8
2 - 2 - 1 - 1 - 2 - 2 - 1 - 2 - 2 - 2 -
Interest and Fiscal Charges 3,851,810 4,288,178 4,640,872 5,325,377 5,681,8
Total Governmental Activities 263,907,894 256,544,544 265,846,321 235,470,103 215,304,5
Business-Type Activities
Solid Waste 10,478,925 12,934,646 14,157,460 9,146,259 8,038,3
Stormwater 8,681,964 8,269,682 7,584,263 7,959,604 8,097,4
Parking Garage 48,866 50,229 50,039 119,677 128,30
Total Business-Type Activities 19,209,755 21,254,557 21,791,762 17,225,540 16,264,20
Total Primary Government Expenses 283,117,649 277,799,101 287,638,083 252,695,643 231,568,79
PROGRAM REVENUES
Governmental Activities
General Government 5,471,605 5,753,863 5,659,137 6,603,006 2,670,3
Other Activities 56,074,832 52,503,028 45,685,056 43,099,292 40,929,7
Operating Grants & Contributions 23,604,846 25,427,892 20,176,331 15,779,993 18,394,6
Capital Grants & Contributions 10,903,981 11,999,201 14,699,829 2,960,969 4,719,64
Total Govt. Activities Program  96,055,264  95,683,984  86,220,353  68,443,260  66,714,3
Business-Type Activities
Solid Waste 6,900,795 6,941,774 6,975,547 6,877,324 6,265,5
Stormwater 7,850,803 7,757,234 7,786,813 7,650,869 7,645,58
Parking Garage 40,029 63,469 58,012 119,602 122,7
Total Business-Type Activities Program Revenues  14,791,627  14,762,477  14,820,372  14,647,795  14,033,80
Total Primary Govt. Program Revenues  110,846,891 110,446,461 101,040,725 83,091,055 80,748,2
NET (EXPENSE)/REVENUE
Governmental Activities (167,852,630) (160,860,560) (179,625,968) (167,026,843) (148,590,21
Business-Type Activities (4,418,128) (6,492,080) (6,971,390) (2,577,745) (2,230,34
Total Primary Govt. Net Expenses (172,270,758) (167,352,640) (186,597,358) (169,604,588) (150,820,55

The top portion of the following page will explain the reasons for major fluctiations between 2018 and 2019.

Continued from page 12:

# **Explanations** *Of* **Major Fluctuations:**

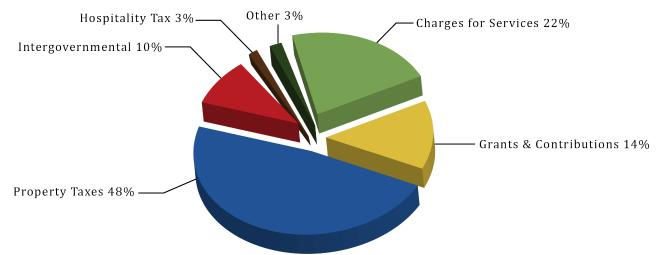
The increase in expenses for governmental activities is mostly due to an increase in pension and other post-employment benefit expenses, as well as an increase in law enforcement expenses. The increase in charges for services, or program revenues, is due to an increase in consumer spending as a result of a continued robust economy and expansion in the County. The increase in expenses for the business-type activities is mostly due to an increase in stormwater expenses related to the flood hazard mitigation plan. Additionally, the increase in charges for services for the business-type activities is also due to a continued robust economy resulting in a increase in fees and charges.



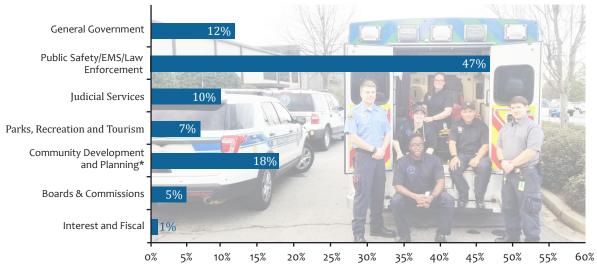
Working in partnership with the Lt. Governor's Office, Greenville County officially opened the Berea Community Center. Daily programming for seniors is provided by Senior Action, and the facility is also available for community members to host events.

## **Functions** of **Government** continued

#### **Revenue Sources – Governmental Activities**



#### **Expenses – Governmental Activities**



\*Includes Roads/Bridges, Code Enforcement, Animal Shelter, Solid Waste, and Planning.

#### **AAA Bond Rated**

For the nineteenth consecutive year, Greenville County has had its prestigious AAA bond rating reaffirmed by all three ratings agencies. The ratings confirm that the County's bonds are of the highest credit quality, provide financial security and translate into substantial savings for tax payers.

#### **Greenville County Makes the Healthy Choice the Easy Choice**

Greenville County was awarded a "Wellie" by Livewell Greenville for providing a workplace that helps make the healthy choice the easy choice. The County was also recognized for implementing policy, systems, and environments that created healthy venues for children at afterschool programs.





Greenville County's annual March Into Earth Day event is about informing employees and the general public of all the ways they can use local County and community resources to be stewards of our planet. This signature event equips attendees with knowledge, connections and even a few free plants!

