

Staunton Bridge gymnasium opened to the public in 2017. The 8,647 square foot all-purpose gym and meeting area provides a variety of recreation opportunities, including after school and summer programs, open gym, meeting space, social activities and much more.



Letter to the citizens of the County of Greenville4
Greenville County Government 6
About Greenville County8
Summary of Financial Information10
Functions of Government12

Letter to the Citizens

Dear Citizens,

At Greenville County we are honored to be "... at your service." Our mission is to provide quality public service to all citizens of the County. Proper budgeting and financial management allows Greenville County to achieve and exceed this goal while being good stewards of taxpayer dollars.

Greenville County government takes great pride in our transparency and accountability. That is why I am pleased to present the Popular Annual Financial Report (PAFR). The purpose of the PAFR is to share our financial story with citizens in an easy-to-read format.

The County also prepares a Comprehensive Annual Financial Report (CAFR) which provides greater detail of the County's finances. We invite you to visit our website www.greenvillecounty.org to view the CAFR, Operating and Capital Budget and other financial information provided to citizens of Greenville County.

Greenville County continues to meet the highest standards of financial reporting and I am honored to share this information with you – the citizens we proudly serve.



Sincerely,

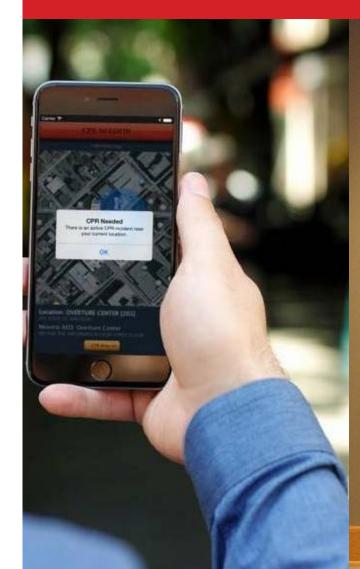
Joseph Kernell Greenville County Administrator

Interesting Fact:

The Greenville Area Development Corporation was established by Greenville County Council to promote and enhance the economic growth and development of Greenville County. Since its founding in 2001, GADC efforts have resulted in the creation of more than 23,000 new jobs and more than \$4 billion in capital investment in Greenville County, SC.



Greenville County EMS has earned Mission Lifeline Gold Plus Status from the American Heart Association (AHA) in recognition of continued achievements in pre-hospital care of cardiac/STEMI patients. The County has also successfully launched PulsePoint, a smartphone app that engages citizens in providing lifesaving assistance to victims of sudden cardiac arrest.



LEARN CPR. GET THE APP. SAVE A LIFE. PulsePoint





Greenville County Government

Greenville County provides a full range of government services, including law enforcement, judicial system, health services, social services, emergency medical transport, infrastructure construction and maintenance, animal control, comprehensive planning, and more.

The County is committed to open, accountable government, and provides information at the highest possible level of transparency. The County's award-winning website now features easily accessible, front page "Financial Online Accountability" and "Find Your Representative" tools that enable citizens to find the most up to date information on who their elected leaders are and what they are doing.

To further provide citizens with accessible and convenient means of communication, Greenville County provides up-to-date information and opportunity for an open community forum through various social media platforms. Messages shared through County social media platforms are able to reach more than 86,000 community members each day.

@Greenville County, SC

@GvlCounty

Ð

Termanne Prannes Ottown Anno
 Certificate of Achievement
 Forman Anno
 Forman Anno
 Forman Anno
 Greenville County
 Substantian
 Forman Anno
 Forman Anno

@GreenvilleCountySC

Sheriff

Recycling

(864) 467-5100

(864) 243-9672

(864) 467-7230

Voter Registration

(864) 467-7250

Veteran's Affairs

www.GreenvilleCounty.org

Animal Control (864) 467-7595

Business Registration (864) 467-7300

Clerk of Court (864) 467-8551

Detention Center (864) 467-2330

Economic Development (864) 235-2008

EMS (864) 467-7005

Engineering (864) 467-7016 Homestead Exemption (864) 467-7300 **Hospitality Tax Payments**

(864) 467-7567 **Human Relations** (864) 467-7095

Legal Residence Est. (864) 467-7300

Mobile Home Permits (864) 467-7300

Parks, Recreation & Tourism (864) 288-6470

Permits (864) 467-7060 **Probate Court** (864) 467-7170

(864) 467-7090

Planning & Code Enforcement

Procurement (864) 467-7200

Property Tax Payments (864) 467-7050

Real Property Values (864) 467-7300

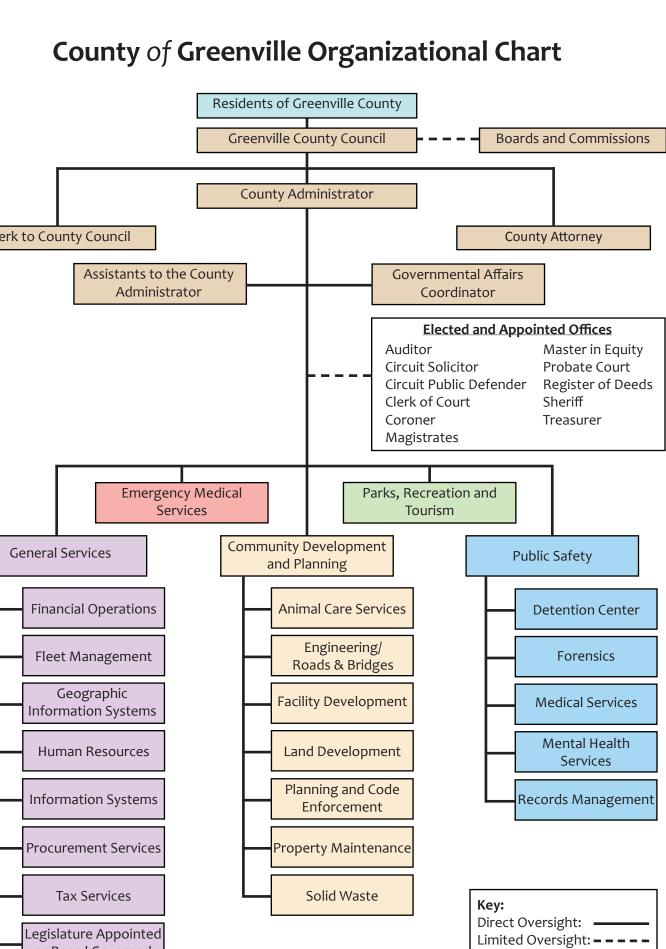
Redevelopment Authority (864) 242-9801

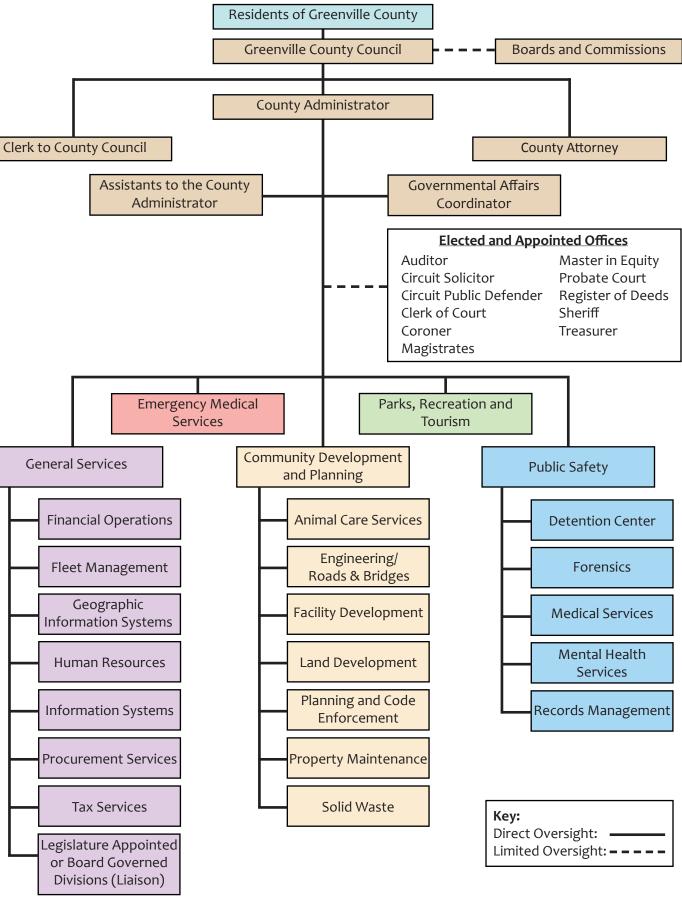
Register of Deeds (864) 467-7240

Greenville County Council

The 12-member, single district, Greenville County Council is the legislative and policy making body for the government. They appoint the county administrator, who is responsible for executing day-to-day operations.

(864) 467-7115





about Greenville County

Greenville County has become internationally known for having big city amenities coupled with small-town charm and hospitality. With more than 490,000 full-time residents, Greenville County is South Carolina's most populated county. Considered the "economic engine" of the region, the County has an unemployment rate (3.7%) that is below both state and national averages. More than 40 Fortune 500 companies, 155 headquarter operations, and 650 national and international manufacturers do business from within County borders. Framed by the incredible scenic beauty of the rolling foothills of the Blue Ridge Mountains, Greenville County is home to proud communities rich with character and tradition, including award-winning Greenville, which Forbes Magazine called one of "America's Top Ten Downtowns." An inviting place with a mild climate, exceptional health care, and award winning schools, Greenville County offers an unmatched quality of life.





A Look at Greenville County:						
30,000 Veterans Living i the County	Average Time to 21 m	Work Median	Household come			
	Demogra	phics:				
68% White	18% Black	10% Latino	4% Other			
	3% r Younger	15% Age 65 or O	lder			



The County's support of public transportation has allowed Greenlink to continue to grow and expand its services. Greenlink now features 11 fixed routes to destinations all across Greenville County. Those busses are accessible for mobility devices and are equipped with a bike rack.



Summary of **Financial Information**

The County's Comprehensive Annual Financial Report (CAFR) is presented in accordance with generally accepted accounting principles (GAAP). The presentation of this report differs from GAAP because the data presented is only for the primary government which includes all Greenville County governmental functions. The Greenville County Redevelopment Authority and the Greenville County Library System are excluded.

Governmental activities of Greenville County include the general government, public safety, highways and streets, economic development, judicial services, health and welfare, and culture and recreation. Governmental activities generally are financed through taxes and intergovernmental revenues.

Business-type activities include solid waste disposal, storm water quality and control, and the parking facility. These activities are intended to recover all or a significant portion of their costs through user fees and charges.

Balance Sheet

More formally referred to as the Statement of Net Position (assets minus liabilities), the balance sheet reflects Greenville County's strong financial position.

	2017	balance sheet			
	Governmental Activities		Business-type	Business-type Activities	
ASSETS	2017	2016	2017	2016	
Current and other assets	\$119,250,464	\$132,629,806	\$16,053,466	\$17,446,560	
Capital assets	513,870,632	508,890,232	26,066,629	25,877,972	
Deferred outflow - unamortize amount on refundings	ed 6,590,458	6,140,105			
Deferred outflow - pensions	36,154,611	17,885,326	1,023,389	522,094	
Total assets & deferred outflows of resources	675,866,165	665,545,469	43,143,484	43,846,626	
LIABILITIES					
Long-term liabilities	360,678,346	343,948,106	12,154,722	11,121,931	
Other liabilities	19,993,707	17,576,769	2,717,753	773,567	
Deferred inflow - pensions	337,922	216,591	11,312	6,050	
Total liabilities & deferred inflows of resources	381,009,975	361,741,466	14,883,787	11,901,548	
Total net position	\$ 294,856,190	\$303,804,003	\$28,259,697	\$31,945,078	


2017 Balance Sheet

Explanations Of Major Fluctuations:

The decrease in net position for the governmental activities is primarily due to an increase in net pension liability which was partially offset by a decrease in other long-term liabilities. A slight increase in accounts payable at year-end contributed to the decrease in net position for the business type activities.



Greenville County's Litter Ends Here program provides citizens with the "litter tracker app" which gives users a way to easily report problem areas to our litter team. Litter crews have used the county's two litter vaccum trucks to collect more than 110,000 pounds of litter from our roads in less than one year.



Functions of **Government**

Income Statement

The County's income statement, referred to as the Statement of Activities, reports all financial activity during the fiscal year.

Charges for services 51,344,193 49,702,298 1 Grants and contributions 34,876,160 18,740,962 1 Intergovernmental 29,049,660 29,522,948 1 Hospitality tax 8,370,027 8,208,598 1 Other revenue 9,900,554 8,944,861 1 Donated land held for resale - 5,931,604 1 EXPENSES EXPENSES - - -	, 3,862,734 \$ 3,	2016 ,848,588
Property taxes \$122,628,060 \$112,255,919 \$ Charges for services 51,344,193 49,702,298 1 Grants and contributions 34,876,160 18,740,962 1 Intergovernmental 29,049,660 29,522,948 1 Hospitality tax 8,370,027 8,208,598 1 Other revenue 9,900,554 8,944,861 1 Donated land held for resale - 5,931,604 1 Total revenues 256,168,654 233,307,190 1 EXPENSES 30,111,087 19,027,592 1 Parks, recreation and tourism 22,166,044 15,761,874 1 Emergency Medical Services 20,399,462 19,221,506 1		848 588
Charges for services 51,344,193 49,702,298 1 Grants and contributions 34,876,160 18,740,962 1 Intergovernmental 29,049,660 29,522,948 1 Hospitality tax 8,370,027 8,208,598 1 Other revenue 9,900,554 8,944,861 1 Donated land held for resale - 5,931,604 1 Total revenues 256,168,654 233,307,190 1 EXPENSES - - 5 Administration services 8,115,891 2,624,799 1 General services 30,111,087 19,027,592 1 Parks, recreation and tourism 22,166,044 15,761,874 1 Emergency Medical Services 20,399,462 19,221,506 1		848 588
Grants and contributions 34,876,160 18,740,962 Intergovernmental 29,049,660 29,522,948 Hospitality tax 8,370,027 8,208,598 Other revenue 9,900,554 8,944,861 Donated land held for resale - 5,931,604 Total revenues 256,168,654 233,307,190 1 EXPENSES - 5,931,604 1 Parks, recreation and tourism 22,166,044 15,761,874 1 Emergency Medical Services 20,399,462 19,221,506 1	14,820,372 14	,040,000
Intergovernmental 29,049,660 29,522,948 Hospitality tax 8,370,027 8,208,598 Other revenue 9,900,554 8,944,861 Donated land held for resale - 5,931,604 Total revenues 256,168,654 233,307,190 1 EXPENSES - 5,031,604 1 Parks, recreation and tourism 22,166,044 15,761,874 1 Emergency Medical Services 20,399,462 19,221,506 1		,647,795
Hospitality tax 8,370,027 8,208,598 Other revenue 9,900,554 8,944,861 Donated land held for resale - 5,931,604 Total revenues 256,168,654 233,307,190 1 EXPENSES - - 5,624,799 1 General services 30,111,087 19,027,592 1 Parks, recreation and tourism 22,166,044 15,761,874 1 Emergency Medical Services 20,399,462 19,221,506 1		-
Other revenue 9,900,554 8,944,861 Donated land held for resale - 5,931,604 Total revenues 256,168,654 233,307,190 1 EXPENSES - - - Administration services 8,115,891 2,624,799 - General services 30,111,087 19,027,592 - Parks, recreation and tourism 22,166,044 15,761,874 - Emergency Medical Services 20,399,462 19,221,506 -		-
Donated land held for resale - 5,931,604 Total revenues 256,168,654 233,307,190 1 EXPENSES -		-
Total revenues 256,168,654 233,307,190 1 EXPENSES Administration services 8,115,891 2,624,799 2 Administration services 30,111,087 19,027,592 2 Parks, recreation and tourism 22,166,044 15,761,874 2 Emergency Medical Services 20,399,462 19,221,506 1	153,129	173,024
EXPENSESAdministration services8,115,8912,624,799General services30,111,08719,027,592Parks, recreation and tourism22,166,04415,761,874Emergency Medical Services20,399,46219,221,506		-
Administration services 8,115,891 2,624,799 General services 30,111,087 19,027,592 Parks, recreation and tourism 22,166,044 15,761,874 Emergency Medical Services 20,399,462 19,221,506	18,836,235 18,	,669,407
General services 30,111,087 19,027,592 Parks, recreation and tourism 22,166,044 15,761,874 Emergency Medical Services 20,399,462 19,221,506		
Parks, recreation and tourism 22,166,044 15,761,874 Emergency Medical Services 20,399,462 19,221,506		-
Emergency Medical Services20,399,46219,221,506		-
		-
Public safety 40,696,900 32,078,269		-
		-
		-
Community development and planning41,722,57955,083,718		-
Fiscal services 3,072,469 2,851,492		-
Law enforcement services55,049,51348,991,466		-
Boards, commissions & others 13,044,724 9,629,052		-
Interest and fiscal charges 4,640,872 5,325,377		-
Pass through bond proceeds – –		-
Solid waste – – 1	14,157,460 9),146,259
Storm water – –	7,584,263 7,	,959,604
Parking facility – – –	50,039	119,677
Total expenses 265,846,321 235,470,103	21,791,762 17	,225,540
		,443,867
Transfers in/out 729,854 247,050	(729,854) (2	247,050)
CHANGE IN NET POSITION (8,947,813) (1,915,863) (3	3,685,381) 1	1,196,817
Net Position - Beginning 303,804,003 305,719,866 3		
Net position – Ending \$294,856,190 \$303,804,003 \$2	31,945,078 30	,748,261

Explanations Of Major Fluctuations:

The overall decrease in net position of governmental activities is mostly due to an increase in general services, public safety and law enforcement expenses which were partially offset by increases in property tax and grants/contribution revenue. The overall decrease in the net position of the business-type activities is mainly due to an increase in expenditures for the solid waste division.

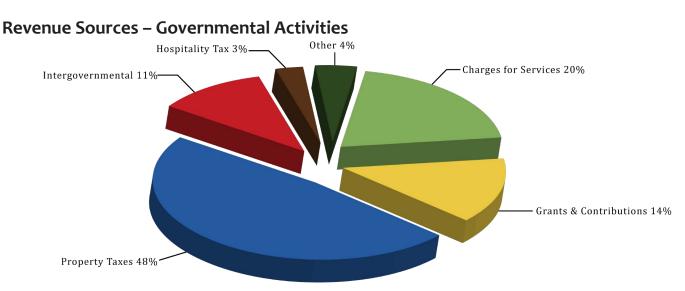




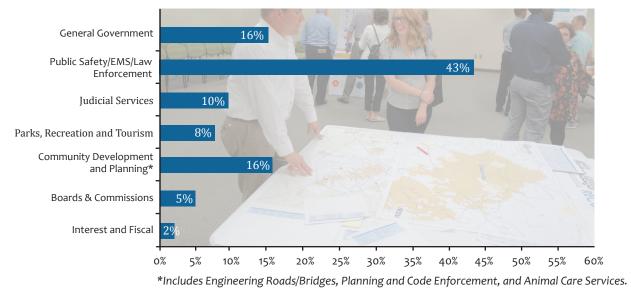
The South Carolina Association of Counties awarded Greenville County the 2017 Barrett-Lawrimore Memorial Regional Cooperation Award for an innovative partnership in creating Imap, a dynamic interactive online map that connects citizens with essential human services within the County. Imap's vetted and reliable information is used by citizens to access food, housing, health care, education, recreation and more.



Functions of Government continued

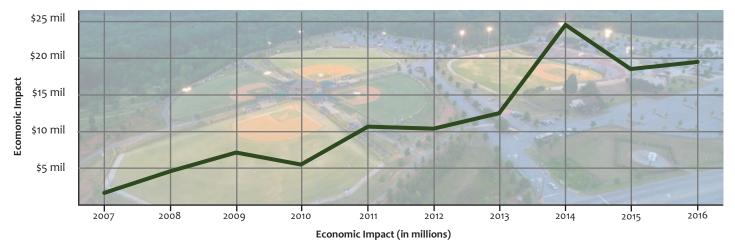


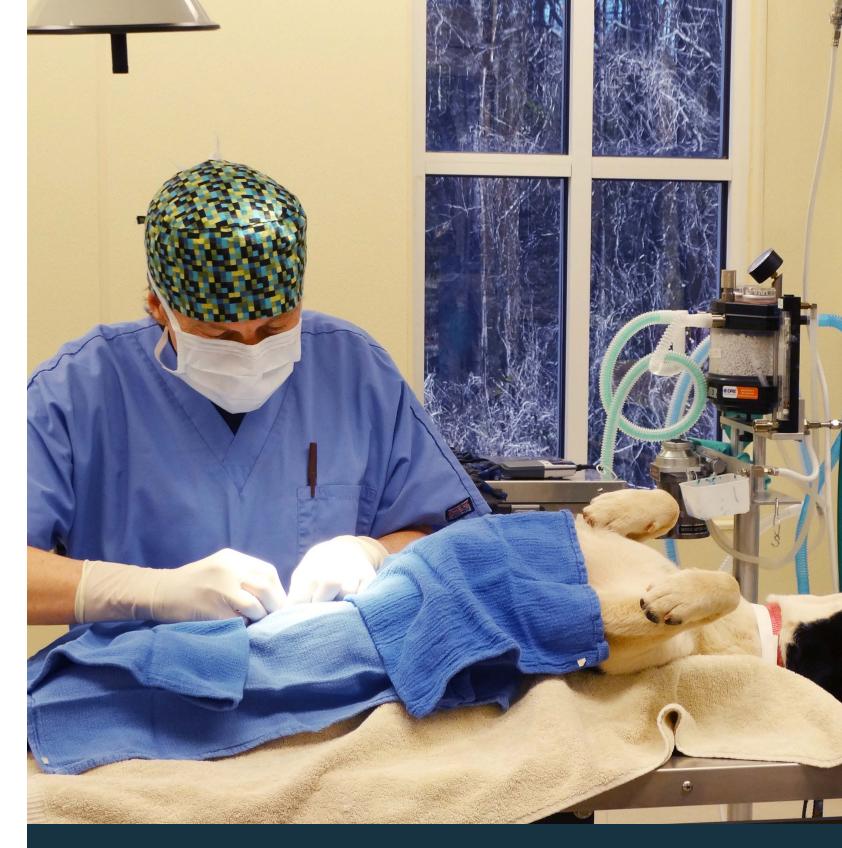
Expenses – Governmental Activities



Economic Impact of Sports Tourism

Greenville County hosts and supports sporting events that bring thousands of visitors to our area each year. Their spending creates jobs, helps businesses grow, and provides tax dollars that help build and support recreation amenities used year round by residents and guests.





In 2017, Greenville County Animal Care launched a program to offer free spay/ neuter surgery for large breed dogs, available to all residents of Greenville County. This program, which has already served more than 200 pet owners, is part of Animal Care's greater initiative to build a no-kill community for animals.



Financial Operations Division 301 University Ridge, Suite 200 Greenville, South Carolina 29601 Phone: (864) 467-7020

the