

Get Out! Greenville is a celebration of all things outdoors in Greenville County. This popular fall event is hosted at County Rec's Conestee Park and features hands-on, active fun with rock walls, paddle pools, and numerous vendors that all highlight the abundance of outdoor options available in Greenville County.



Letter to the citizens of the	
County of Greenville4	ł

Greenville County	
Government	6

About Greenville	County	8
/ would di centine	county minimum	-

Summary of Financial
Information10

2



# Letter to the Citizens

#### Dear Citizens,

At Greenville County we are honored to be "... at your service." Our mission is to provide quality public service to all citizens of the County. Proper budgeting and financial management allows Greenville County to achieve and exceed this goal while being good stewards of taxpayer dollars.

Greenville County government takes great pride in our transparency and accountability. That is why I am pleased to present the Popular Annual Financial Report (PAFR). The purpose of the PAFR is to share our financial story with citizens in an easy-to-read format.

The County also prepares a Comprehensive Annual Financial Report (CAFR) which provides greater detail of the County's finances. We invite you to visit our website www.greenvillecounty.org to view the CAFR, Operating and Capital Budget and other financial information provided to citizens of Greenville County.

Greenville County continues to meet the highest standards of financial reporting and I am honored to share this information with you – the citizens we proudly serve.



Sincerely,

Joseph Kernell Greenville County Administrator

## **Interesting Fact:**

In an effort to help expanding and relocating companies find the talent they need, Greenville County's economic development group, the GADC, created a one-stop website (jobsingreenvillesc.com) designed to quickly and efficiently connect job seekers with hundreds of local employers.

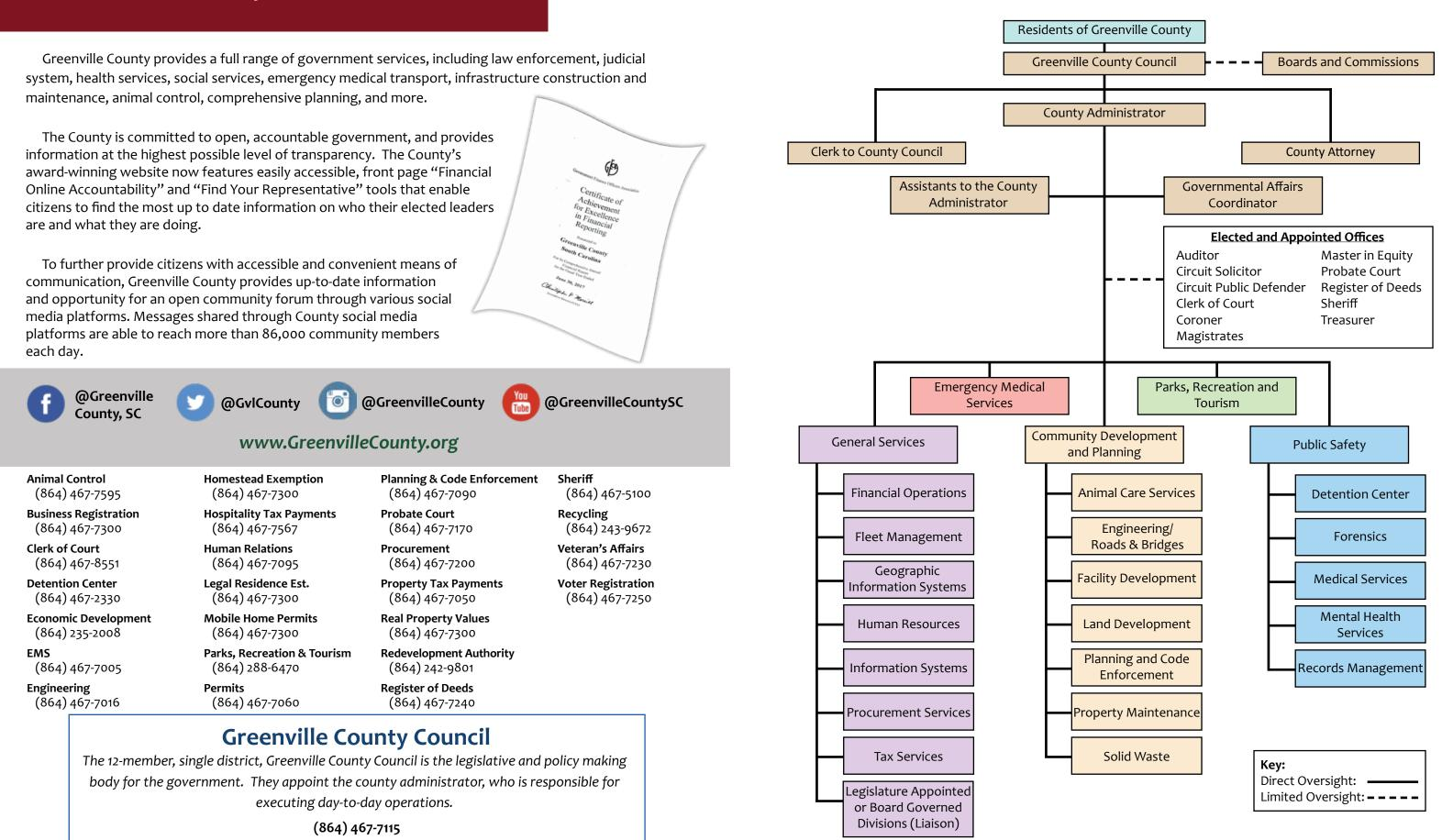


Greenville County has begun the initial phases of the redevelopment of University Ridge. This unprecedented public-private partnership brings \$1 billion in development to downtown Greenville and builds a new, state-of-the-art home for Greenville County administrative services. The comprehensive redesign of 37.4 acres one block off of Main St. offers an opportunity to welcome new business, residential, retail, dining and entertaining opportunities, and generate substantial returns for the County.



## **Greenville County Government**

## **County** of **Greenville Organizational Chart**



# About Greenville County

Renowned for its exceptional business climate and superior quality of life, Greenville County is bursting with growth, start-up businesses, and a robust economy. The County is growing at an average rate of 2.1% per year and has a population of 512,172, making it South Carolina's most populous county. Supported by favorable tax rates, outstanding market accessibility provided by interstates and a convenient international airport, and a dynamic workforce, the County is home to 43 Fortune 500 companies, and more than 650 national and international manufacturers. With an unemployment rate of only 3.3%, the County has a workforce of more than 239,000 with 30,000 working directly in manufacturing. Greenville County is a thriving metropolitan area with a small-town heart that features an affordable standard of living, low crime, great schools, and a vibrant culture. It's the perfect place to raise a family, advance a career, retire and enjoy.






## **Cost of Living Index**



**Top 5 Private Sector Employers** Greenville Health System **14,787** Bon Secours St. Francis Health System **9,800** Michelin North America **4,100** GE Power **3,400** Fluor Corporation **2,400** 





Greenville County co-hosted the 2018 Bassmasters Classic generating \$18 million of economic impact. Known as the "Super Bowl of fishing," the 2018 Classic was the largest ever in the history of the event. 143,000 people attended week-long events including daily weigh-ins and the Outdoor Expo.

# **Summary** of **Financial Information**

The County's Comprehensive Annual Financial Report (CAFR) is presented in accordance with generally accepted accounting principles (GAAP). The presentation of this report differs from GAAP because the data presented is only for the primary government which includes all Greenville County governmental functions. The Greenville County Redevelopment Authority and the Greenville County Library System are excluded.

Governmental activities of Greenville County include the general government, public safety, highways and streets, economic development, judicial services, health and welfare, and culture and recreation. Governmental activities generally are financed through taxes and intergovernmental revenues.

Business-type activities include solid waste disposal, storm water quality and control, and the parking facility. These activities are intended to recover all or a significant portion of their costs through user fees and charges.


#### **Balance Sheet**

More formally referred to as the Statement of Net Position, the balance sheet reflects Greenville County's strong financial position. The consumption or acquisition of net assets that applies to a future reporting period are called deferred outflows of resources and deferred inflows of resources, respectively.


	Governmental Activities		Business-type	Activities
ASSETS	2018	2017	2018	2017
Current and other assets	\$126,980,919	\$119,250,464	\$11,188,456	\$16,053,466
Capital assets	520,395,277	513,870,632	27,298,321	26,066,629
Deferred outflow - unamortized amount on refundings	d 5,918,525	6,590,458		
Deferred outflow - pensions	39,898,850	36,154,611	1,067,621	1,023,389
Deferred outflows - OPEB	4,508,776			
Total assets & deferred outflows of resources	697,702,347	675,866,165	39,554,398	43,143,484
LIABILITIES				
Long-term liabilities	373,454,933	360,678,346	12,319,952	12,154,722
Other liabilities	26,664,428	19,993,707	1,928,148	2,717,753
Deferred inflows - pensions	1,647,918	337,922	27,156	11,312
Deferred inflows - OPEB	1,142,726			
Total liabilities & deferred inflows of resources	402,910,005	381,009,975	14,275,256	14,883,787
Total net position	\$ 294,792,342	\$294,856,190	\$25,279,142	\$28,259,697

## Explanations Of Major Fluctuations:

The slight decrease in net position for the governmental activities is primarily due to the decrease resulting from the implementation of a new accounting principle related to other post-employment benefits which was partially offset by increases in charges for services, grant revenue and tax revenues. The decrease in net position for the business type activities is primarily due to a decrease in charges for services as compared to general business expenses.



Greenville County operates South Carolina's busiest detention facility and offers 24-hour medical and mental health services. The facility is licensed as an in-patient alcohol and drug treatment center, and provides job programming and family skills classes to prepare inmates for release.



# **Functions** of **Government**


### **Income Statement**

The County's income statement, referred to as the Statement of Activities, reports all financial activity during the fiscal year.

during the fiscal year.	<b>Governmental Activities</b>		<b>Business-type Activities</b>	
	2018	2017	2018	2017
REVENUES				
Property taxes	\$128,537,830	\$122,628,060	\$ 4,069,302	\$ 3,862,734
Charges for services	58,256,891	51,344,193	14,762,477	14,820,372
Grants and contributions	37,427,093	34,876,160	-	-
Intergovernmental	28,603,979	29,049,660	-	-
Hospitality tax	8,754,083	8,370,027	_	_
Other revenue	7,601,701	9,900,554	90,543	153,129
Total revenues	269,181,577	256,168,654	18,922,322	18,836,235
EXPENSES				
Administration services	2,769,996	8,115,891	-	-
General services	25,395,734	30,111,087	-	-
Parks, recreation and tourism	17,032,959	22,166,044	_	_
Emergency Medical Services	21,556,499	20,399,462	_	-
Public safety	42,112,319	40,696,900	-	-
Judicial services	27,619,180	26,826,780	-	-
Community development and planning	47,365,611	41,722,579	-	-
Fiscal services	3,170,014	3,072,469	-	-
Law enforcement services	54,201,332	55,049,513	-	-
Boards, commissions & others	11,032,722	13,044,724	-	-
Interest and fiscal charges	4,288,178	4,640,872	-	-
Pass through bond proceeds	-	-	-	-
Solid waste	-	-	12,934,646	14,157,460
Storm water	-	-	8,269,682	7,584, 263
Parking facility	-	-	50,229	50,039
Total expenses	256,544,544	265,846,321	21,254,557	21,791,762
Increase (decrease) in net position	12,637,033	(9,677,667)	(2,332,235)	(2,955,527)
Transfers in/out	648,320	729,854	(648,320)	(729,854)
CHANGE IN NET POSITION	13,285,353	(8,947,813)	(2,980,555)	(3,685,381)
Net Position - beginning, as originally reported	294,856,190	303,804,003	28,259,697	31,945,078
Change in accounting principle	(13,349,201)	_	_	_
Net Position - beginning, as restated	281,506,989	303,804,003	28,259,697	31,945,078
Net position – Ending	\$294,792,342	\$294,856,190	\$25,279,142	\$ 28,259,697

# Explanations Of Major Fluctuations:

The net position of governmental activities decreased slightly. Tax revenue, charges for services and grant revenue increased. Administration services, general services, recreation and law enforcement expenses decreased. This resulted in an increase in net position which was offset by a change in accounting principle for other post-employment benefits. The overall net position of the business-type activities decreased although Solid Waste expenses decreased and charges for services slightly increased.

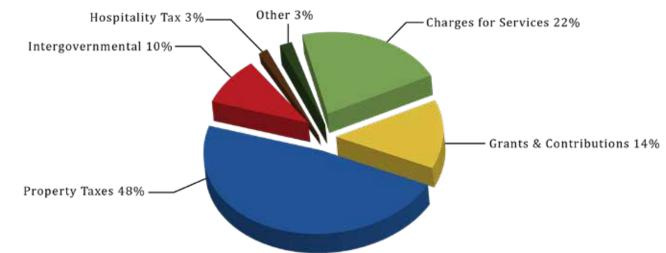


Greenville County's Vehicle Service Center repairs and maintains every county work vehicle. The county's certified ASE mechanics keep our work force rolling by providing expert service on a large variety of vehicles including Sheriff's Office pursuit cars, ambulances, buses, landfill equipment, lawn mowers and everything else on wheels that serves the public.

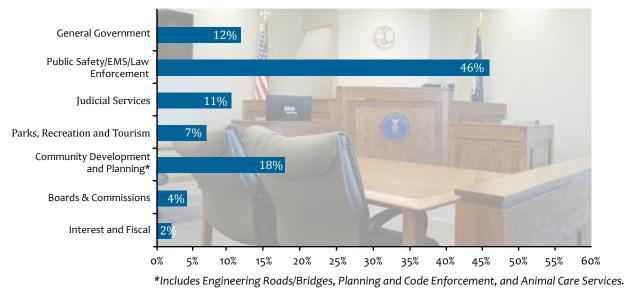


# Functions of Government continued

## **Revenue Sources – Governmental Activities**



### **Expenses – Governmental Activities**



## **AAA Bond Rated**

For the eighteenth consecutive year, Greenville County has had its prestigious AAA bond rating reaffirmed by all three ratings agencies. The ratings confirm that the County's bonds are of the highest credit quality, provide financial security and translate into substantial savings for tax payers.

## Business is Booming Along the GHS Swamp Rabbit Trail

Opened in 2009, the GHS Swamp Rabbit Trail has experienced continuous growth and proven to be a vital economic component for the County. Beginning as a 9 mile trail, the Swamp Rabbit is now a 22-mile multi-use greenway system. More than 500,000 people per year use the trail, with 20% of the use coming from visitors creating a direct tourism economic impact of more than \$6.5 million per year.





Working in partnership with the Greenville County Sheriff's Office, the County's Litter Ends Here team created the "Tarp it or Ticket" campaign to engage the public and provide a solution to the problem of debris blowing out of untarped vehicles. Free tarps and straps were given to citizens at multiple County solid waste facilities.

**Financial Operations Division** 

301 University Ridge, Suite 200 Greenville, South Carolina 29601 Phone: (864) 467-7020